

CWT (Original) CWTHF

Since pioneering the wide-band Rogowski current probe over 30 years ago PEM Ltd have continued to develop the CWT, and now the shielded CWTHF, to provide state of the art, wide-bandwidth AC current measurement.

The CWT and CWTHF combine an easy to use thin, flexible, clip-around Rogowski coil with an ability to accurately replicate fast switching current waveforms be they, sinusoidal, quasi-sinusoidal, PWM or pulsed.



CWT wideband probe connected to an oscilloscope







Key Features

- A patented electrostatic shielded coil providing excellent immunity to 50/60Hz voltage fields and fast voltage transients.
- Models cover a range of **0.03Hz** to **30MHz**.
- Current ratings from **30A pk** to **300kA pk**.
- Peak di/dt capability up to **120kA/µs**.
- Coil insulation 10kV pk.
- 8.5mm (max) coil cross section diameter.
- Loads the circuit under test by only a **few pH**.
- Standard coil length of 300mm to 1000mm, but longer coil lengths readily available.



Applications

- Current transient measurement in power electronic switching circuits.
- Lightning strike measurements.
- Power converter development and diagnostics.
- High frequency (hf) sinusoidal currents e.g. induction heating.
- Measuring small AC currents in the presence of large DC currents (e.g. monitoring capacitor ripple).
- EMC measurements, in traction, motor drives and power networks.
- Measuring fault currents, or currents in pulsed power applications.



CWT - Original Models

Model	Sensitivity (mV/A)	Peak Current*1 (A)	Noise*2 (mVp-p)	Droop (%/ms)	LF (-3dB) (Hz)	Peak di/dt (kA/µs)	Bandy (M	Hz)
CWT/3N	20	600	14	0.9	1.0	2.0	300mm 10	700mm 5
CWT/6	5.0	1.2k	12	0.9	1.0	8.0	16	10
CWT/15	2.0	3.0k	7.0	0.7	0.8	20	16	10
CWT/30	1.0	6.0k	3.5	0.5	0.6	40	16	10
CWT/60	0.5	12k	3.0	0.35	0.4	40	16	10
CWT/150	0.2	30k	3.0	0.2	0.2	40	16	10
CWT/300	0.1	60k	3.0	0.1	0.1	40	16	10

CWTHF - Shielded / High Frequency Models

Model	Sensitivity (mV/A)	Peak Current*1 (A)	Noise*2 (mVp-p)	Droop (%/ms)	LF (-3dB) (Hz)	Peak di/dt (kA/µs)		*3dB) vidth*3 Hz) 700mm
CWTHF/015	200	30	15	85	150	2.0	20	8
CWTHF/03	100	60	11	78	105	4.0	20	8
CWTHF/06	50	120	8.0	70	80	8.0	20	10
CWTHF/1	20	300	6.0	50	50	20	20	10
CWTHF/3	10	600	12	11	12	40	30	15
CWTHF/6	5.0	1.2k	12	5.5	6.0	80	30	15
CWTHF/15	2.0	3.0k	10	3.0	3.0	80	30	15
CWTHF/30	1.0	6.0k	10	1.5	1.5	120	30	15
CWTHF/60	0.5	12k	8.0	1.0	1.0	120	30	15
CWTHF/150	0.2	30k	5.0	0.8	0.8	120	30	15
CWTHF/300	0.1	60k	5.0	0.2	0.2	120	30	15
CWTHF/600	0.05	120k	5.0	0.06	0.05	120	30	15
CWTHF/1500	0.02	300k	5.0	0.035	0.03	120	30	15

^{*1} Higher Peak current than 300kA pk available on request.

di/dt ratings

These are 'Absolute maximum di/dt ratings' and values must not be exceeded

Туре	Abs. Max. peak di/dt	Abs. Max. rms di/dt
CWT (all models)	40kA/µs	1.5kA/µs
CWTHF/015 to CWTHF/1	70kA/μs	1.5kA/μs
CWTHF/3 to CWTHF/1500	120kA/µs	1.5kA/µs

^{*2&#}x27;Noise' is the internally generated integrator noise, this is predominantly the same frequency as the LF (-3dB) bandwidth.

^{*3} The HF(-3dB) is quoted for a 2.5m cable.

Output

 $\pm 6V$ pk corresponding to 'Peak Current' into $\geq 100 k\Omega$ (recommended e.g. DC1M Ω oscilloscope). $\pm 2V$ pk, Sensitivity is half the nominal value into = 50Ω (CWTHF models only 0.15HF to 150HF).

Accuracy

Calibrated to $\pm 0.2\%$ reading with conductor central in the Rogowski coil loop. Conductor position in the coil (for a 10mm dia. conductor) typically $\pm 1\%$ reading. Linearity (with current magnitude) 0.05% reading.

DC offset

±3mV max. at 25°C

Temperature

Coil and cable -20°C to +100°C Integrator electronics 0°C to +40°C

Coil voltage

10kV pk -- Safe peak working voltage to earth.

Rating established by a 15kV rms, 50Hz, 60sec voltage withstand test.

The CWT and CWTHF coil include a removable silicone sleeve which provides additional robust mechanical protection.

Cable length

1m, 2.5m or 4m (length of cable from coil to electronics). Longer cables are available on request.

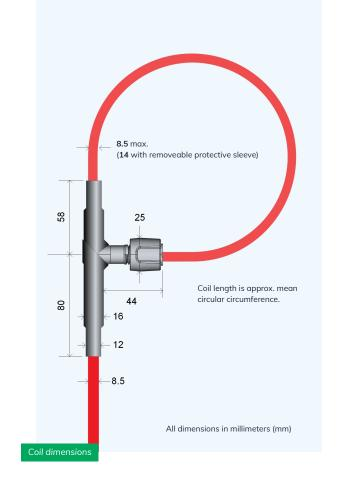
Coil length

300mm, 500mm, 700mm or 1000mm. Longer coils are available on request.

Battery Options

- **B** Alkaline Batteries -- 4 x 1.5V AA alkaline batteries, 25 hour life (70 hours CWT). External power adaptor disconnects batteries and powers unit.
- ${f R}$ Rechargable Batteries -- 4 x 1.2V NiMH batteries, 10 hour life (30 hours CWT). External power adaptor trickle charges batteries and powers unit.

External power adaptor available in US, EURO, UK & AUS versions as an optional extra.





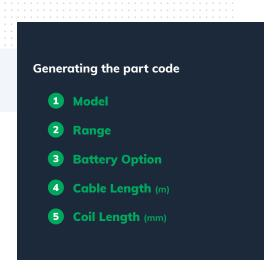
Example part codes

CWTHF/06/R/2.5/700


CWTHF peak current 120A, Rechargable batteries, 2.5m cable, 700mm circumference coil, 10kV pk, 8.5mm thick coil.

CWT/15/B/1/500

CWT peak current 3.0kA, Alkaline batteries, 1m cable, 500mm circumference coil, 10kV peak, 8.5mm thick coil.







- Carry Case
- **✓** Unit Model
- **✓** Batteries (B or R)
- **✓** 0.5m BNC Output Cable
- **✓** Calibration Certificate

Optional Extras

- + Longer Cable
- **+** Longer Coil
- + Power Adaptor (UK, EU, US, AU)



More detailed technical notes, dimensioned drawings, CAD files and quotation request for this product are available online.



+44 (0)115 946 9657

info@pemuk.com

Power Electronic Measurements Ltd Gloucester House 162 Wellington Street Long Eaton Nottingham NG10 4HS United Kingdom

Rev. 11/24

